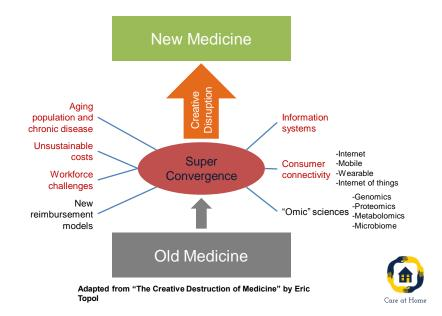
Conflicts of Interests Disclosure

- AAO Foundation Hoskins Center for Quality and Safety
- American Board of Ophthalmology
- Centers for Disease Control and Prevention
- American Glaucoma Society
- American University
 Professors of Ophthalmology

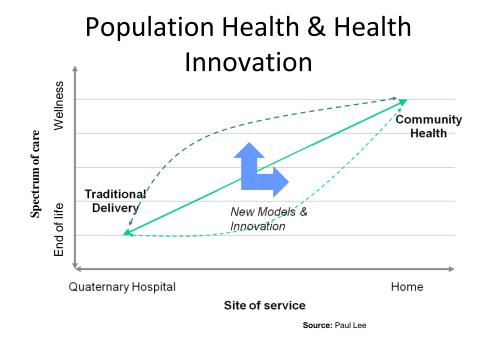
- Consultant /Research
 - Alcon Research Institute
 - Kellogg FoundationNational Eye Institute
- University of Michigan
- Duke University
- Intellectual property
 - Statins for glaucoma
 - EMR decision support and data entry

Framing "Tele-ophthalmology" or "E-Eye Health"

- Rationale
- Current general usage
- Meeting presentations
- Additional considerations
- Future implications



The Creative Disruption of Medicine



Framing "Tele-ophthalmology" or "E-Eye Health"

- Rationale
- Current general usage
- Meeting presentations
- Additional considerations
- Future implications

E-Health / Tele-health

Kaiser-Permanante - AAPC, 2017

- 52 percent of the more than 100 million patient encounters at Kaiser take place remotely.
- 95 percent of its nearly 12 million members are covered on a capitated basis.
- invests about 25 percent of it annual capital spending on IT

Additional Kaiser Programs

- "House calls" for e-health visits
- Secure e-mail usage increases
 HEDIS scores
- E-health saves \$ for Kaiser due to capitated state
- Across all systems n USA, projected to be 25% of outpatients visits by 2025

6


Drivers for Growth in Tele / Mobile Health

(ATA Survey, 2017)

•	Consumer interest	48%
•	Value-based care transition	26%
•	Reduced cost of care	11%
•	Evidence-based practice guidelines	7%



Telehealth for Consumers



Tele-Ophthalmology Today

Rathi S, et al, Ophthal 2017; Woodward M et al, various

Ongoing current usage

Active exploration

- ROP screening AND monitoring
- Diabetic retinopathy screening and monitoring
- AMD screening and monitoring
- Glaucoma (open-angle / POAG)
- Refractive error
- Initial eye exam for screening and referral

- Emergency room coverage
- Corneal diseases
- Angle closure glaucoma
- Comprehensive eye exam for management
- Others

Framing "Tele-ophthalmology" or "E-Eye Health"

- Rationale
- Current general usage
- Meeting presentations
- Additional considerations
- Future implications

Overview / FDA Topics

- Accelerating innovation to encourage digital health – Z Bodnar
- Regulation of digital health B Patel
- FDA perspectives on mobile medical applications and telemedicine R. Schuchard
- Medical device data systems K Yeshwant

Uses in Ophthalmology

- Retinopathy of Prematurity
 - Paul Chan, MD
- Diabetic Retinopathy

 Ingrid Zimmer-Galler, MD
- Advanced Analytics
 - Michael Chaiang, MD
- Machine Learning
 - Linda Zangwill, PhD

Key Questions

- Patient Interface with Digital Health

 John Reites
- Digital health device as aid for diagnosis
 - D. Azar; L Bottorff; D Morrison; D Moshfeghi, M Woodward;
 I Zimmer-Galler // N Afshari and M Trese (moderators)
- Safety and effectiveness for use of ophthalmic device
 - M Abramoff, M Chiang, P Dugel; M Goldbaum; Q Oswald; L Zangwill // M Blumenkranz and K Nischal (moderators)
- Safeguards and methods for mitigating risks
 - L Al-Aswad; N Karandikar; D Myung; J Reites; E Sharon // M Humayun and D Sprunger (moderators)

Framing "Tele-ophthalmology" or "E-Eye Health"

- Rationale
- Current general usage
- Meeting presentations
- Additional considerations
- Future implications

Additional Considerations for Use

- Technical performance
 - What is the reference standard / "gold standard"
 - Validity
 - Does it reflect or capture the "gold standard" or "truth"
 - Does it achieve the specified purpose
 - Reliability
 - Test-retest does it provide the same result each time
 - Intra-test is it consistent internally
 - Inter-rater if applicable, do different "observers" get same results
- Implementation considerations
- Legal issues
- Payment coverage

ATA Validation Standards Diabetic Retinopathy

- Level 1 no or minimal pathology vs worse
- Level 2 presence or absence of sight-threatening retinopathy (severe NPDR) for screening
- Level 3 provide clinical recommendations similar to in person exam
- Level 4 replacement for ETDRS photos for research or clinical work

Comparison of Screening Techniques Pugh JA, Jacobson JM, van Heuven WAJ, et al, Diab Care 1993;16: 889-95

	Miss PDR	"None" when PDR
	or mod-sev	or mod-severe
Ophthalmologists	50 / 73	19 / 73
PA's	43 / 51	11 / 51
One non-mydriatic	30 / 64	9 / 64
Three dilated	17 / 68	6 / 68

Uses 4 stage system in this analysis none / mild / moderate - severe / proliferative

Interobserver Differences > 0.2 DD

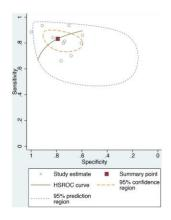
From Feuer, et al, AJO, 2002

3 specialists	8 to 20 %	
2 specialists	17 to 19 %	
6 specialists	19 %	
6 optometrists	29 %	
6 residents	28 %	
2 ophthalmologists	3 %	
Reading Center	5 to 7 %	
	2 specialists 6 specialists 6 optometrists 6 residents 2 ophthalmologists	

Meta-Analysis of Comparison In-Person to

Remote Care (Thomas SM et al, PLOS One, 2014)

- Pooled analysis (n=45 included studies)
 - Diagnostic accuracy (n=8) using ONH exams (remote exams)
 - Sensitivity 83%
 - Specificity 79%
 - Diagnostic accuracy (n=2) using VF for suspects (remote exams)
 - Sensitivity 82%
 - Specificity 96%
 - Diagnostic accuracy (n=3) for inperson exam
 - Sensitivity 75% (+/- 28%)
 - Specificity 89% (+/- 10%)



Additional Considerations for Use

- Technical performance
- Implementation considerations
 - Use in care continuum
 - Level of autonomy of system
 - Patient acceptance, understanding and use
 - Technical infrastructure
- Legal issues
- Payment coverage

When in Clinical Care is it Used – and what is its purpose ?

Clinical Spectrum

- General information for public
- Self-care and tracking of health
- Entry into system via screening
- Active patient care in system ("new patient")
- Continuation with care ("return patients" or "active monitoring")

Level of Autonomy

- Tool to motivate for additional evaluation
- Decision aid for detection of specific finding(s)
- Decision aid for diagnosis
 and / or management
- Determine diagnosis and / or management
- · In lieu of specialist

Patient Willingness to Use Video Care and Other Forms of Care (Harris Poll, 2014)

- 64% willing to participate in MD video visit
 - 61% cited convenience
 - 11% aged 18 to 34 would switch to MD doing
- If they or loved one with high fever in middle of night and needed attention
 - 41% go to ER
 - 21% video visits
 - 17% call a 24 hour nurse call line
 - 5% online symptom checker

National Academy of Medicine Definition of Diagnostic Error

- "… the failure to
- (a) establish an acurate and timely explanation of the patient's health problem(s) or
- (b) communicate that explanation to the patient



From: Implementation and Evaluation of a Large-Scale Teleretinal Diabetic Retinopathy Screening Program in the Los Angeles County Department of Health Services – Daskivich LP, ... Mangione, CM

JAMA Intern Med. 2017;177(5):642-649. doi:10.1001/jamainternmed.2017.0204

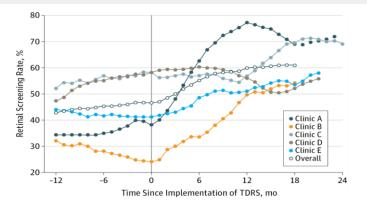


Figure Legend:

Comparison of Unadjusted Screening Rates Over Time at 5 Safety Net Clinics Before and After Initiation of Teleretinal Diabeti c Retinopathy Screening (TDRS)Time of initiation of TDRS represented as time 0 for all clinics (vertical line), although clinics implemented the intervention on a rolling basis, with actual start dates varying across a 10-month period.

Date of download: 10/10/2017

Copyright 2017 American Medical Association. All Rights Reserved.

Patient Follow-up of DR Screening

Jani PD, Forbes L, Choudhury A, et al. JAMA Ophthalmology, 2017

- 5 primary care clinics in rural and underserved populations – 1661 patients
- Impact on DR assessments
 - Pre-implementation 26%
 - After implementations 40%
- Follow-up care
 - 60% completed referral visit

Additional Considerations for Use

- Technical performance
- Implementation considerations
- Legal issues
 - State licensure laws
 - Patient location as "site" of practice
 - "Consultation" exception in many states
 - Corporate practice of medicine restrictions
 - HIPAA issues (e.g., business associate agreement with vendor(s))
 - Legal liability
- Payment coverage

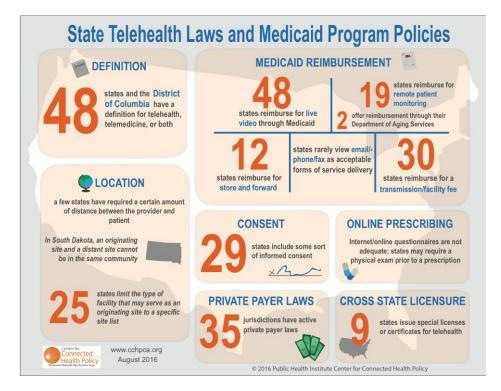
Legal Liability Issues to Review

Questions pertaining to physician

- Is telehealth service covered by insurance policy ?
- Is it covered if service is provided to patient in another state ?
- Is it within at least a "respectable minority" standard of care ?
- Is it consistent with federal and state rules ?

Systems issues in e-health

- Is misdiagnosis / mismanagement the responsibility of the system or the physician ?
 - Level of autonomy of system
 - Systemic flaw or bias
- What is role, if any, of systems maintenance of technical infrastructure (e.g., display and lighting standards)



Framing "Tele-ophthalmology" or "E-Eye Health"

- Rationale
- Current general usage
- Meeting presentations
- Additional considerations
- Future implications

Relationship with Patient Interactions and Health System Design

- Establish relationship
- Acquire data
- Interpret data
- Accurate diagnosis
- Appropriate therapy
- Patient use of care
- Follow-up Care
- Communities / Networks

- Personal to patient and physician
- Instruments
- Algorithms
- Data integration / Analysis
- Point of care support / decision systems
- Leverage technology
- Relationships

New Market Entrants

Private Equity



Google

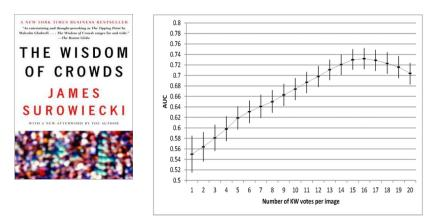






Value of Diversity in Groups for Complex Tasks

Scott Page, Center for the Study of Complex Systems, Univ. of Michigan



Mitry D, Peto T, Hayat S, Morgan JE, Khaw KT, et al. (2013) Crowdsourcing as a Novel Technique for Retinal Fundus Photography Classification: Analysis of Images in the EPIC Norfolk Cohort on Behalf of the UKBiobank Eye and Vision Consortium. PLoS ONE 8(8): e7/154. doi:10.1371/journal.pone.0071154 http://journals.plos.org/plosone/article?id=info:doi/10.1371/journal.pone.0071154

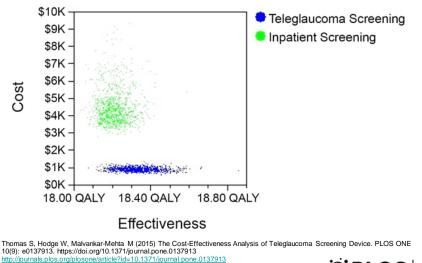
Diabetic Retinopathy Analysis Using Maching Learning (DREAM)

Roychowdhury S, et al, IEEE J Biomed Halth Informatics, 2014; 18: 1717-28

Method	SEN (%)	SPEC (%)	AUC
MESSIDOR Data			
Sanchez et.al.[27]	92.2	50	0.876
Agurto et.al.[8]	92	54	0.84
Antal et.al.[33]	96	51	0.875
Esnaashari et.al.[32] (\leq 300 images)	95	89.29	-
Barriga et.al.[34](400 images)	98	67	0.86
DREAM	100	53.16	0.904
Local Data			
Agurto et.al.[35](2247 images)	92	51	0.89
Acharya et.al.[36](300 images)	82	88	-
Acharya et.al.[37](331 images)	82	86	-
Usher et.al.[38](1273 images)	94.8	52.8	-

Fig 4. Cost-Effectiveness Scatterplot.







Telemedicine - Glaucoma

- PubMed 73 papers on 7/5/15; 85 papers on 8/7/16; 97 papers on 10//11/17
- First paper (English) in 1998
 - Yogeson K, Constable IJ, Eikelboom RH, van Saarloos PP. Teleophthalmic screening using digital imaging device. Aust NZJ Ophthal 1998.
- Use of teleconsultation enables remote management of 69% of glaucoma and suspects by optometrists, 48% requiring repeat teleconsult
 - Vernon S, Arora S, Kassam F, Edwards MC, Damji KF. Northern Alberta Remote Teleglaucoma program Can J Ophthal 2014

Comparison of Screening Techniques

Pugh JA, Jacobson JM, van Heuven WAJ, et al, Diab Care 1993;16: 889-95

	Miss PDR	"None" when PDR
	or mod-sev	or mod-severe
Ophthalmologists	50 / 73	19 / 73
PA's	43 / 51	11 / 51
One non-mydriatic	30 / 64	9/64 (10)
Three dilated	17 / 68	6/68 (3)

Uses 4 stage system in this analysis none / mild / moderate - severe / proliferative

Eye Care Use for 260 Patients Seen in Clinic for 2 Years after Teleretinal Screening by Disease (Chasan JE, et al, JAMA Ophthal 2014)

